
Unlocking the Secrets of Facial Trauma Management: A Comprehensive Guide to Maxillofacial Surgery

A Surgical Masterpiece for Maxillofacial Trauma Management

In the realm of medical literature, the **Manual of Operative Maxillofacial Trauma Surgery** stands as an indispensable guide for surgeons navigating the complexities of facial trauma repair. This comprehensive tome, meticulously crafted by renowned surgeon Dr. Mohammad Abu-Serrisas, offers an in-depth exploration of the latest surgical techniques and approaches for managing maxillofacial injuries.



Manual of Operative Maxillofacial Trauma Surgery

by Simon Holmes

↑ ↑ ↑ ↑ 4 out of 5

Language : English

File size : 8966 KB

Text-to-Speech : Enabled

Screen Reader : Supported

Enhanced typesetting : Enabled

Print length : 190 pages



Unveiling the Intricacies of Facial Trauma

Facial trauma, encompassing injuries to the facial skeleton and associated soft tissues, poses unique challenges to surgeons. The delicate nature of these structures demands specialized knowledge and surgical expertise to restore both function and aesthetics. The **Manual of Operative**

Maxillofacial Trauma Surgery provides a comprehensive foundation for understanding the mechanisms of facial trauma, classification of injuries, and the principles guiding their surgical management.

A Visual Atlas of Cutting-Edge Surgical Techniques

Beyond theoretical knowledge, the book excels as a practical guide, featuring a wealth of high-quality illustrations and intraoperative photographs. Step-by-step descriptions of surgical procedures are vividly captured, providing readers with an immersive, real-world perspective of the techniques employed in maxillofacial trauma surgery. Each chapter delves into a specific anatomical region, addressing fractures, dislocations, and soft tissue injuries with precision and clarity.

Key Highlights of the Manual

The **Manual of Operative Maxillofacial Trauma Surgery** distinguishes itself with a number of key highlights:

* Expert Authorship: Authored by a leading maxillofacial surgeon with extensive clinical experience, the book offers unparalleled insights into the field. * Comprehensive Coverage: Encompassing a wide range of facial trauma injuries, including fractures, dislocations, and soft tissue defects, the manual provides a thorough understanding of their management. * Evidence-Based Approach: Surgical recommendations are grounded in the latest scientific evidence and best practices, ensuring optimal patient outcomes. * Advanced Techniques: Readers are exposed to cutting-edge surgical techniques, including minimally invasive approaches, distraction osteogenesis, and facial nerve repair. * Practical Focus: The manual emphasizes practical application, with detailed instructions and visual guidance to assist surgeons in their daily practice.

Applications in Clinical Practice

The Manual of Operative Maxillofacial Trauma Surgery finds indispensable applications in various clinical settings:

* Surgical Planning: Surgeons can meticulously plan their surgical approach by referencing the detailed descriptions and illustrations provided in the book. * Intraoperative Guidance: During surgery, the manual serves as an invaluable reference, guiding surgeons through complex procedures with confidence. * Postoperative Care: Knowledge of appropriate postoperative management, including pain control, wound care, and rehabilitation, is essential for optimal patient recovery. * Research and Education: Researchers and educators can utilize the manual as a comprehensive resource for advancing knowledge and training in maxillofacial trauma surgery.


Target Audience

The **Manual of Operative Maxillofacial Trauma Surgery** is specifically tailored to:

* Maxillofacial surgeons * Oral and maxillofacial surgeons * Plastic surgeons * Otolaryngologists * Residents and fellows in maxillofacial surgery * Medical students interested in facial trauma management

The Manual of Operative Maxillofacial Trauma Surgery is an unparalleled resource for surgeons seeking to master the art of facial trauma repair. Its comprehensive coverage, evidence-based approach, and practical focus empower readers with the knowledge and skills necessary to navigate even the most complex facial injuries. Whether used for surgical planning, intraoperative guidance, or educational purposes, this

manual stands as an indispensable companion for all who strive to restore both function and aesthetics to the faces of their patients.



Manual of Operative Maxillofacial Trauma Surgery

by Simon Holmes

★★★★ 4 out of 5

Language : English

File size : 8966 KB


Text-to-Speech : Enabled

Screen Reader : Supported

Enhanced typesetting : Enabled

Print length : 190 pages





Escape into a World of Sweet Love and Second Chances with "The Off Season"

Prepare yourself for a heartwarming journey that will leave you longing for love's sweet embrace. "The Off Season" is a captivating clean wholesome...



Master Badminton: A Comprehensive Guide to the Thrilling Sport

Are you ready to step into the world of badminton, a game that combines finesse, agility, and strategic brilliance? With "How To Play Badminton," you'll embark on an exciting...